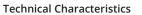
EZR0140QFN4 ZBD Schottky Detector

0.5-4.0 GHz Power Monitor, High Sensitivity







Product Features				
No bias required				
Neg. (-) Polarity				
Broadband Flat Frequency Response				
Excellent VSWR				
Low Cost QFN 4mm leadless RoHS package				
Max. Ratings				

6	
Storage Temperature:	-65° to +100°C
Operating Temperature:	-54° to +100°C
Maximum input power:	+27dBm peak, +20dBm CW
Specifications	@ +25° & -20 dBm Input Power

Electrical Specifications

Parameters	Freq. (GHz)	Min.	Typical	Max.	Units
Voltage Sensitivity	0.5 to 4.0	1000	1200		mV/mW open circuit
Voltage Sensitivity Stability over Temperature	0.5 to 4.0	2.5	3	3.5	dB
VSWR	0.5 to 4.0			3.5:1	
Flatness	0.5 to 4.0		1	1.2	dB
Polarity			Neg. (-)		eV
Video Capacitance		10	20		pF (Note 3)
Dynamic Range					
Tss			-48		dBm

NOTES:

1. Tss is measured with a 2MHz bandwidth and a 3dB NF video amplifier.

2. Pins 4&5 - RF Input, Pins 15&16 - Video Output

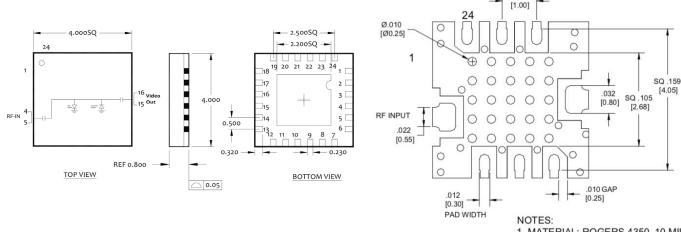
3. Typical values are measured at +25°C and are not guaranteed.

4. An external bypass (100pf) capacitor is required for operation to minimize RF feedthru.

5. Negative output polarity is standard, Add "P" to the end of the model number for Positive, Ex: EZR0140PQFN4

PACKAGE PINOUT





1. MATERIAL: ROGERS 4350, 10 MIL THICK 2, DIMENSIONS ARE IN INCHES[MM]

- www.eclipseMDI.com
- 1.408.526.1100

EclipseMDI sales@eclipsemdi.com

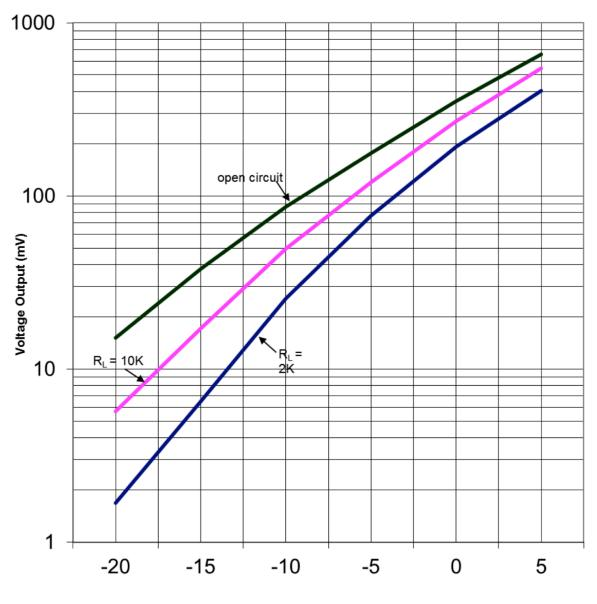
EZR0140QFN4 ZBD Schottky Detector



0.5-4.0 GHz Power Monitor, High Sensitivity

Data Plots

EZR series Transfer Curve



Input Power (dBm)

Quality products that serve the industry.Today and tomorrow. Copyright© EclipseMDI

- www.eclipseMDI.com
- 1.408.526.1100

EclipseMDI sales@eclipsemdi.com